

3.2x1.6mm SMD CHIP LED LAMP

PRELIMINARY SPEC

Part Number: APTL3216EC

High Efficiency Red

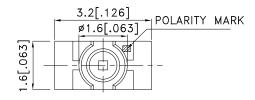
Features

- 3.2mmx1.6mm SMT LED, 1.1mm THICKNESS.
- LOW POWER CONSUMPTION.
- WIDE VIEWING ANGLE.
- IDEAL FOR BACKLIGHT AND INDICATOR.
- VARIOUS COLORS AND LENS TYPES AVAILABLE.
- PACKAGE: 2000PCS / REEL.
- MOISTURE SENSITIVITY LEVEL: LEVEL 3.
- RoHS COMPLIANT.

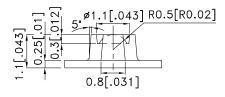
Description

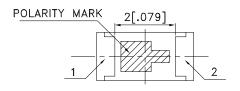
The High Efficiency Red source color devices are made with Gallium Arsenide Phosphide on Gallium Phosphide Orange Light Emitting Diode.

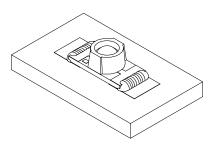
Package Dimensions











- 1. All dimensions are in millimeters (inches).
- 2. Tolerance is $\pm 0.1 (0.004")$ unless otherwise noted.
- 3. Specifications are subject to change without notice.4. The device has a single mounting surface. The device must be mounted according to the specifications.





SPEC NO: DSAH7949 **REV NO: V.1 DATE: SEP/29/2007** PAGE: 1 OF 5 **CHECKED: Allen Liu** APPROVED: WYNEC DRAWN: S.M.Wu ERP: 1203007281

Selection Guide

Part No.	Dice	Lens Type	lv (mcd) [2] @ 20mA		Viewing Angle [1]
			Min.	Тур.	201/2
APTL3216EC	High Efficiency Red (GaAsP/GaP)	WATER CLEAR	10	25	70°

- 1. θ1/2 is the angle from optical centerline where the luminous intensity is 1/2 the optical centerline value. 2. Luminous intensity/ luminous Flux: +/-15%.

Electrical / Optical Characteristics at TA=25°C

Symbol	Parameter	Device	Тур.	Max.	Units	Test Conditions
λpeak	Peak Wavelength	High Efficiency Red	627		nm	IF=20mA
λD [1]	Dominant Wavelength	High Efficiency Red	625		nm	IF=20mA
Δλ1/2	Spectral Line Half-width	High Efficiency Red	45		nm	IF=20mA
С	Capacitance	High Efficiency Red	15		pF	V _F =0V;f=1MHz
VF [2]	Forward Voltage	High Efficiency Red	2	2.5	V	IF=20mA
lR	Reverse Current	High Efficiency Red		10	uA	V _R =5V

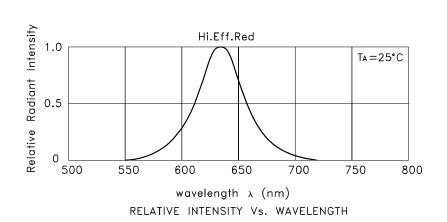
- Notes: 1.Wavelength: +/-1nm. 2. Forward Voltage: +/-0.1V.

Absolute Maximum Ratings at TA=25°C

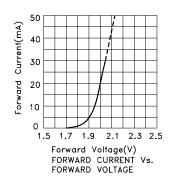
Parameter	High Efficiency Red	Units		
Power dissipation	75	mW		
DC Forward Current	30	mA		
Peak Forward Current [1]	160	mA		
Reverse Voltage	5	V		
Operating Temperature	-40°C To +85°C			
Storage Temperature	-40°C To +85°C			

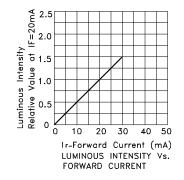
1. 1/10 Duty Cycle, 0.1ms Pulse Width.

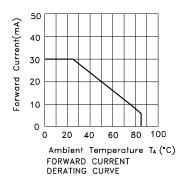
SPEC NO: DSAH7949 **REV NO: V.1 DATE: SEP/29/2007** PAGE: 2 OF 5 APPROVED: WYNEC **CHECKED: Allen Liu** DRAWN: S.M.Wu ERP: 1203007281

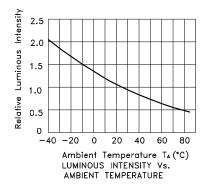


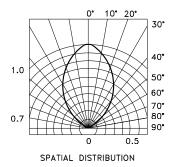
High Efficiency Red APTL3216EC









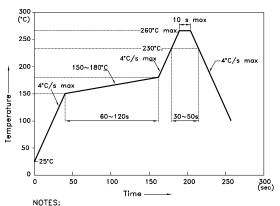


 SPEC NO: DSAH7949
 REV NO: V.1
 DATE: SEP/29/2007
 PAGE: 3 OF 5

 APPROVED: WYNEC
 CHECKED: Allen Liu
 DRAWN: S.M.Wu
 ERP: 1203007281

APTL3216EC

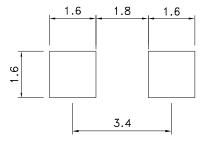
Reflow Soldering Profile For Lead-free SMT Process.



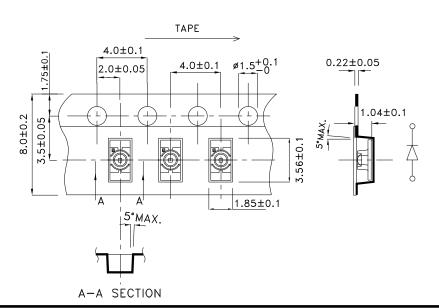
- NOTES:

 1.We recommend the reflow temperature 245°C(+/-5°C).The maximum soldering temperature should be limited to 260°C. 2.Don't cause stress to the epoxy resin while it is exposed to high temperature.
 3.Number of reflow process shall be 2 times or less.

Recommended Soldering Pattern (Units: mm; Tolerance: ± 0.1)



Tape Specifications (Units: mm)

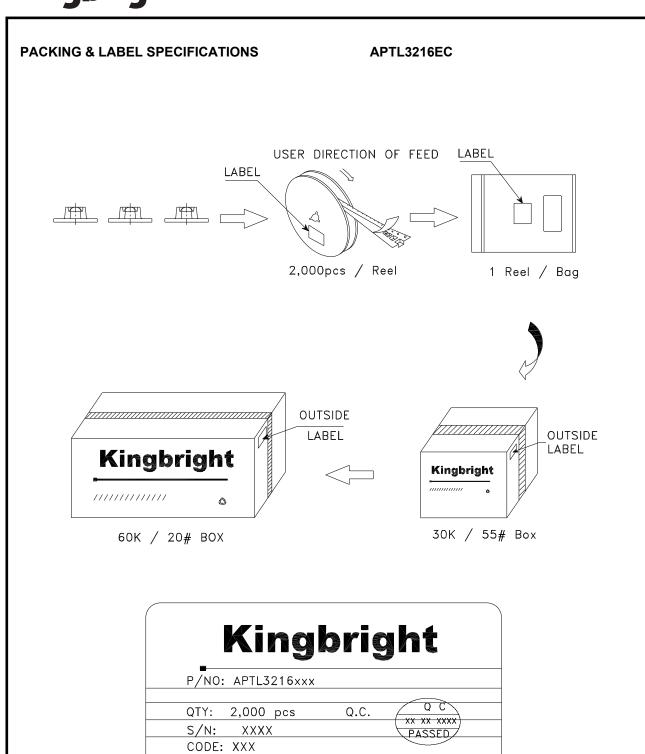


SPEC NO: DSAH7949 APPROVED: WYNEC

REV NO: V.1 CHECKED: Allen Liu **DATE: SEP/29/2007** DRAWN: S.M.Wu

PAGE: 4 OF 5

ERP: 1203007281



SPEC NO: DSAH7949 APPROVED: WYNEC REV NO: V.1 CHECKED: Allen Liu

LOT NO:

DATE: SEP/29/2007 DRAWN: S.M.Wu

RoHS Compliant

PAGE: 5 OF 5 ERP: 1203007281